Oracle Banking Digital Experience

Reference User Interface Style Guide Release 17.2.0.0.0

Part No. E88573-01 | July 2017



Reference User Interface Style Guide July 2017

Oracle Financial Services Software Limited
Oracle Park
Off Western Express Highway
Goregaon (East)
Mumbai, Maharashtra 400 063
India
Worldwide Inquiries:

Phone: +91 22 6718 3000 Fax:+91 22 6718 3001

www.oracle.com/financialservices/

Copyright © 2017, Oracle and/or its affiliates. All rights reserved.

Oracle and Java are registered trademarks of Oracle and/or its affiliates. Other names may be trademarks of their respective owners.

U.S. GOVERNMENT END USERS: Oracle programs, including any operating system, integrated software, any programs installed on the hardware, and/or documentation, delivered to U.S. Government end users are "commercial computer software" pursuant to the applicable Federal Acquisition Regulation and agency-specific supplemental regulations. As such, use, duplication, disclosure, modification, and adaptation of the programs, including any operating system, integrated software, any programs installed on the hardware, and/or documentation, shall be subject to license terms and license restrictions applicable to the programs. No other rights are granted to the U.S. Government.

This software or hardware is developed for general use in a variety of information management applications. It is not developed or intended for use in any inherently dangerous applications, including applications that may create a risk of personal injury. If you use this software or hardware in dangerous applications, then you shall be responsible to take all appropriate failsafe, backup, redundancy, and other measures to ensure its safe use. Oracle Corporation and its affiliates disclaim any liability for any damages caused by use of this software or hardware in dangerous applications.

This software and related documentation are provided under a license agreement containing restrictions on use and disclosure and are protected by intellectual property laws. Except as expressly permitted in your license agreement or allowed by law, you may not use, copy, reproduce, translate, broadcast, modify, license, transmit, distribute, exhibit, perform, publish or display any part, in any form, or by any means. Reverse engineering, disassembly, or decompilation of this software, unless required by law for interoperability, is prohibited.

The information contained herein is subject to change without notice and is not warranted to be error-free. If you find any errors, please report them to us in writing.

This software or hardware and documentation may provide access to or information on content, products and services from third parties. Oracle Corporation and its affiliates are not responsible for and expressly disclaim all warranties of any kind with respect to third-party content, products, and services. Oracle Corporation and its affiliates will not be responsible for any loss, costs, or damages incurred due to your access to or use of third-party content, products, or services.



Table of Contents

Preface	3
Color Palette	5
Grid	6
12 Column Grid	7
Grid Example	8
Typography	9
Type Color	10
Typography Styles	11
Button Style	12
Font Icons	15
Colored Icons	19
Header Footer	20
Form Fields, Dropdowns & Button Types	22
Tabs	23
Dashboard Desktop	24
Modal Window	25
Review - Confirm	26
Mobile Dashboard	28
Mobile Inside Page	29
Mobile Overlay	30

Preface

1.1 Intended Audience

This document is intended for the following audience:

- Customers
- Partners

1.2 Documentation Accessibility

For information about Oracle's commitment to accessibility, visit the Oracle Accessibility Program website at

http://www.oracle.com/pls/topic/lookup?ctx=acc&id=docacc

1.3 Access to Oracle Support

Oracle customers have access to electronic support through My Oracle Support. For information, visit http://www.oracle.com/pls/topic/lookup?ctx=acc&id=info or visit

http://www.oracle.com/pls/topic/lookup?ctx=acc&id=trs if you are hearing impaired.

1.4 Structure

This manual includes reference user interface style guide for Desktop, Tablet and Mobile. It covers screen layout and UI components details.

Primary Elements

Grid

The application follows a responsive bootstrap grid system which allows uotp 12 columns acoss the page.

All the designs are created within and around the grid and breakpoints. They have a minimum of 10px outer margin.

Why 1200?

The modern monitors (mostly wide-screen) support at least 1280 x 1024 pixel resolution.

1200 is divisible by 2, 3, 4, 5, 6, 8, 10, 12, 15, 16, 20, 24, 30, 40, 48, 60, 80, 120, 150, 200, 240 and 400. This makes it a highly flexible base number to work with.

Desktop

Grid size: 1366px, 12 column

Maximum width: Website locks at 1400px

Tablet

Grid size: 768px, 12 column

Maximum width: Website locks at 1400px

Phone

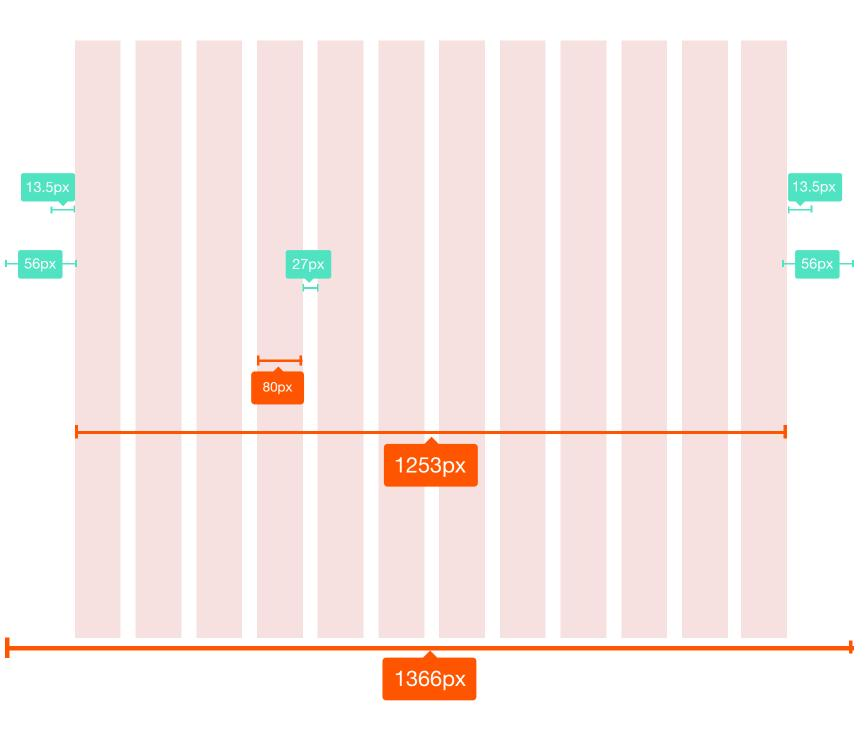
Comp size: 320px, 12 column

Grids are used to structure the page layout. They allows elements to be aligned horizontally and vertically, which creates columns that keep things organized. Optimal spacing, type sizes and layout relationships should be maintained throughout.

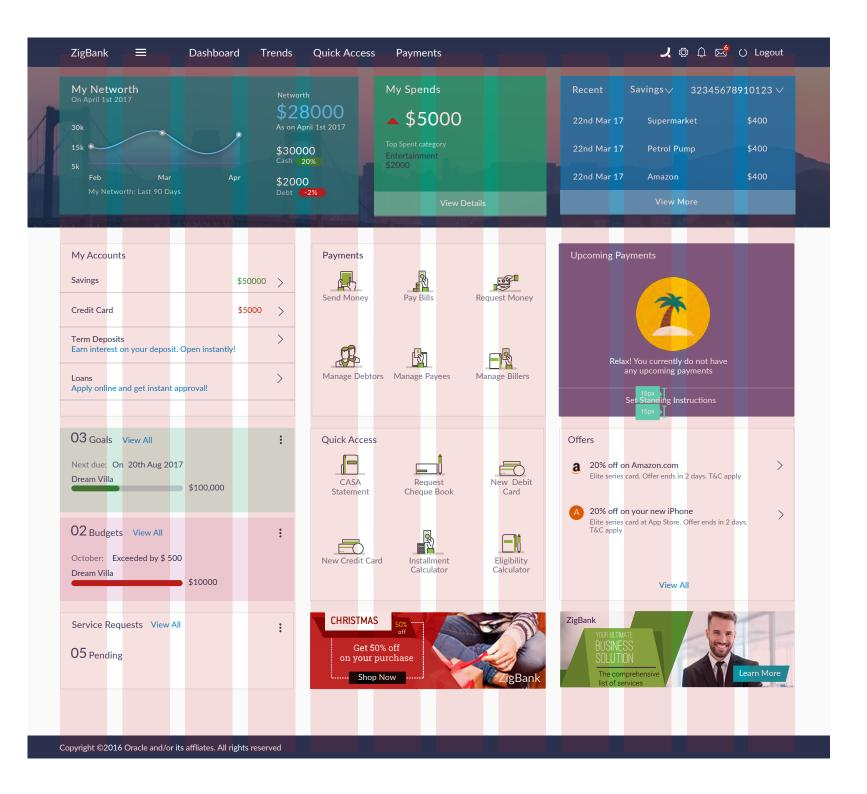
The following grid examples show the transition from desktop designs to tablet and down to phone.

Note: Some images in the style guide have been reduced in size to fit the dimensions of this guide's layout. Note:

Grids Details





Grids Example



Color Palette

Background






Borders & Outlines



Special Colors



Typography

Family

Lato, a free google font, has been set for the type. The following weights for the font have been used: Light, Regular, Italic Regular, Bold.

Lato Specimens

Lato Light

ABCDEFGHIJKLMNOPQRSTUVWXYZ abcdefghijklmnopqrstuvwxyz 1234567890!@#\$%^&*

Lato Regular

ABCDEFGHIJKLMNOPQRSTUVWXYZ abcdefghijklmnopqrstuvwxyz 1234567890!@#\$%%\&*

Lato Bold

ABCDEFGHIJKLMNOPQRSTUVWXYZ abcdefghijklmnopqrstuvwxyz 1234567890!@#\$%^&*

Lato Italic Regular

ABCDEFGHIJKLMNOPQRSTUVWXYZ abcdefghijklmnopqrstuvwxyz 1234567890!@#\$%^&*

Color Palette - Font Colors (generic)

 Primary Color
 —
 Sample Text
 —
 #2C3251

 Secondary Color
 —
 Sample Text
 —
 #2C3251 | opacity: 70%

 Disabled Color
 —
 Sample Text
 —
 #2C3251 | opacity: 40%

 Links
 —
 Sample Text
 —
 #0070BF

Color Palette - Font Colors (secondary)

Success Color — Sample Text — #2E7D32

Error Color — Sample Text — #B71C1C

Color Palette - Font Colors (exceptional)

 CASA
 —
 Sample Text
 #E95B54

 Credit Card
 —
 Sample Text
 #5A68AD

 Spends
 —
 Sample Text
 #13B6CF

 Budget
 —
 Sample Text
 #CA589D

 Goals
 —
 Sample Text
 #3CAF85

Typographgy Styles

Below are visual examples of specific text items styled throughout the site. The specs apply for both desktop and mobile, unless otherwise mentioned.

_	-	-0.0	
Page		ıτ	10
raue		ΙU	יי
9 -			

Manage Account

Desktop Lato Bold | 18px | #2C3251 Mobile Lato Light | 16px | #ffffff

Card Title

Quick Access

Desktop Lato Bold | 18px | #00838F Mobile Lato Light | 16px | #ffffff

Info Heading

Account Information

Desktop Lato Regular | 16px | #2C3251 Mobile Lato Regular | 16px | #2C3251

Clicked Text

View Statement

Desktop Lato Regular | 14px | #00838F Mobile Lato Regular | 14px | #00838F

Hover Text

Request Cheque Book

Desktop Lato R | 14px | #00838F 50% Mobile Lato R | 14px | #00838F 50%

Text Links

Back to Dashboard

Desktop Lato R | 14px | #0070BF Mobile Lato R | 14px | #0070BF Body (on light)

Principal Liquidation

Desktop Lato Regular | 14px | #2C3251 Mobile Lato Regular | 14px | #2C3251

Sub Heading (on light)

Holding Pattern

Desktop Lato R | 13px | #2C3251 70% Mobile Lato R | 13px | #2C3251 70%

Body (on dark)

Principal Liquidation

Desktop Lato Regular | 14px | #ffffff Mobile Lato Regular | 14px | #ffffff

Sub - Heading (on dark)

Holding Pattern

Desktop Lato R | 13px | #ffffff 70% Mobile Lato R | 13px | #ffffff 70%

Breadcrums (inactive text)

> My Accounts > Savings

Desktop Lato R | 13px | #2C3251 70% Mobile Lato R | 13px | #2C3251 70%

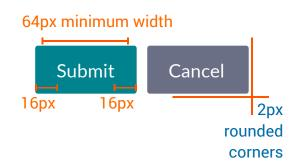
Breadcrums (link)

Dashboard

Desktop Lato R | 13px | #0070BF Mobile Lato R | 13px | #0070BF

Button Style

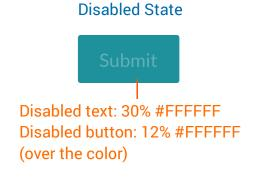


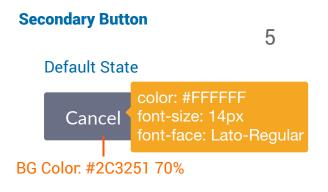


Primary Button

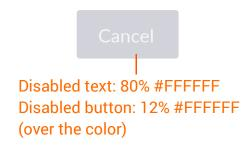






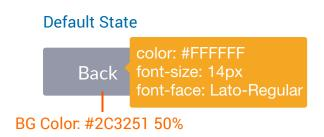




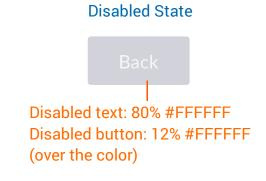


Disabled State

Tertiary Button







Specific Elements

Font Icons

Icons

\leftarrow	back-arrow	0	refresh
\rightarrow	forward-arrow	~	undo
⇄	exchange	凹	download
1	expand	雨	upload
X	compress	:	more-vertical
\otimes	cancel, no		more
\oplus	add, plus-circle, create		employment
\odot	confirm, success, submit, yes, apply		update, edit, change
Θ	minus-circle	0	remarks, verify
\odot	drop-down	VISA	cc-visa
	drop-up		cc-mastercard
0		F	facebook
0	drop-right	©◆	google-plus
0	drop-left	in	
(1)	cheque-status-enquiry, received		linked-in
\odot	comments	D	twitter
?	help		view-casa
0	pre-processed		summary
0	reject		file-text
(1)	information		file-upload
X	cross, close		view-statement
+	plus		history
1	check		review
Ø	user-group, accounts		subscription
<u>Q</u>			
2	user		claim-money
Y	split	E	maintenance

Icons (Contd.)

	block-debit-card, cancel-card	íií	dashboard
□	add-on-card		proof-of-identity
	issue	↔	home
	liabilities	<u></u>	income
	limit	×	reply
	account-holder		request-chequebook
	debit-card	Õ	funds, request-money
凸	file-pdf	<u></u>	request-pin, request
0	location-arrow		save
O	logout	Q	search
B	mailbox-view	1	sent-mail
\bowtie	mailbox	©	settting, specifications
=	menu-bar	8	share
7	insurance	^	arrow-up
ଋ	current-assets	>	arrow-right
(F)	offers	<	arrow-left
Q	on-screen-alerts	~	arrow-down
a	password	9	top-up, spends
₽	stop-unblock-cheque	Y	split
F	PFM	= □	delivery-preferences
8	phone	旦	primary-info
10	current-liabilities	2	user-group, accounts
ଛ	assets	2	user
8%	collateral	6	foreign-exchange
6	collateral	٥	term-deposits

Icons (Contd.)

 \triangle alert = add-occupation redeem, payments, fees-charges **6** goals print attachment calendar, schedule 900 eligibility, calendar 嗣 view, eys 0 eye slash 90 view / edit filter heart, favourite heart-fill B unfavourite wallets, payments PE loan 9 pay 8 contacts 2 transfer 16 start-transfer ₹ stop-transfer 曲 delete

Colored Icons

Colored Icons

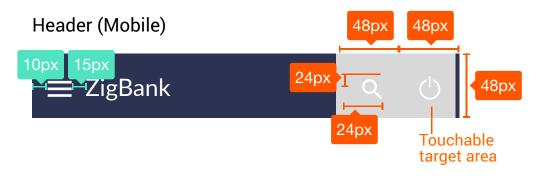




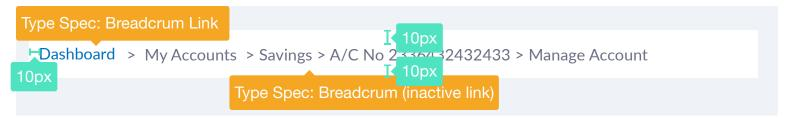
pay-bills

Header & Footer





Breadcrums

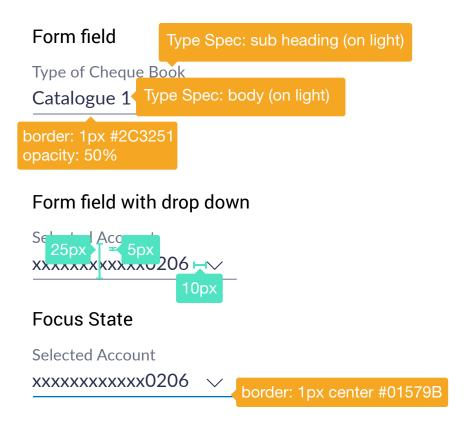


Footer (Desktop)



Common Components

Form Fields, Dropdowns & Button Types



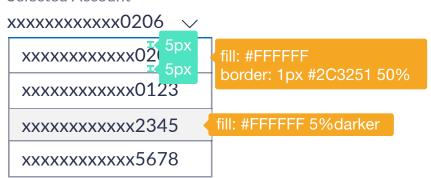
Note:

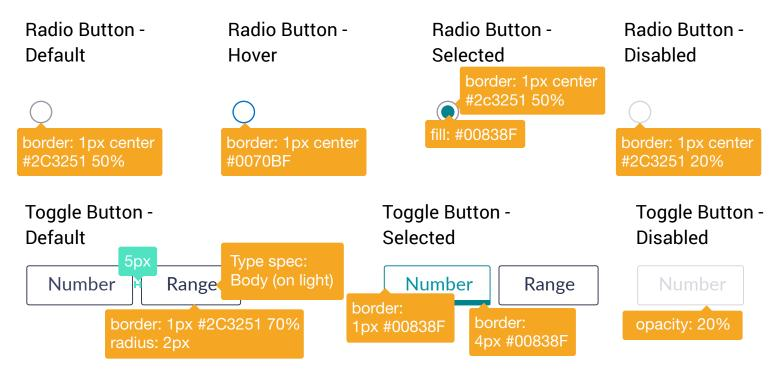
The specification of text type for all elements have been specified under the heading Type Specification and the same can be refered from the Typography section.

The type is centered from top & bottom of the field.

Hover / Selected State








Tabs

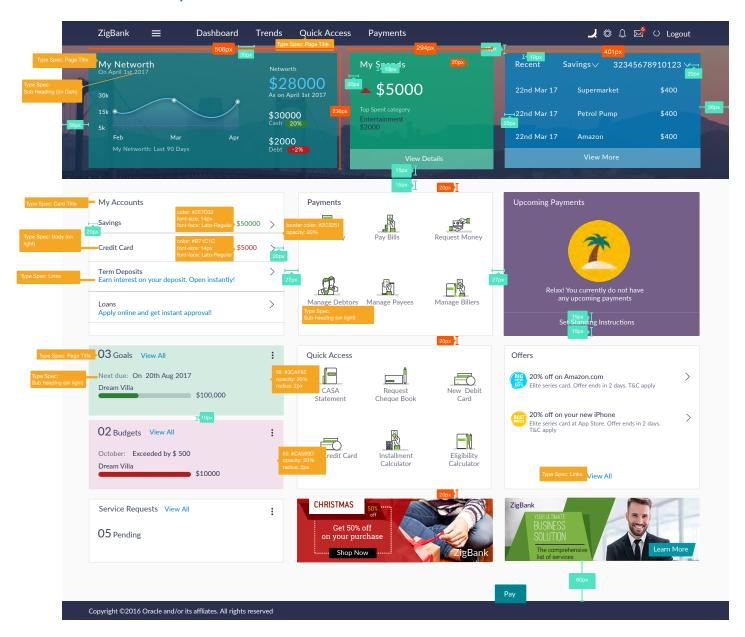
Tab Default



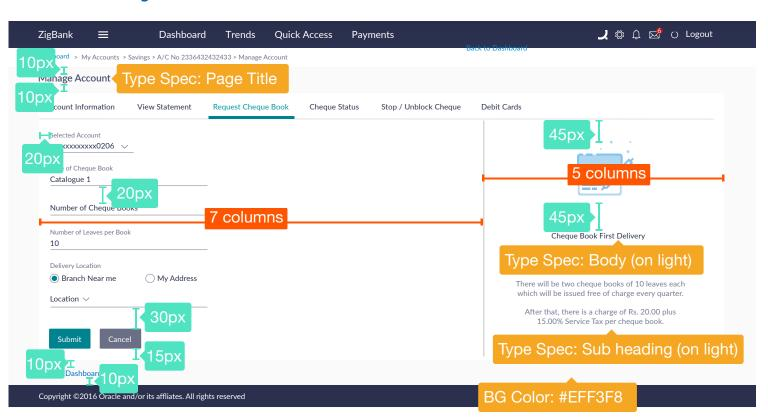
Primary Information



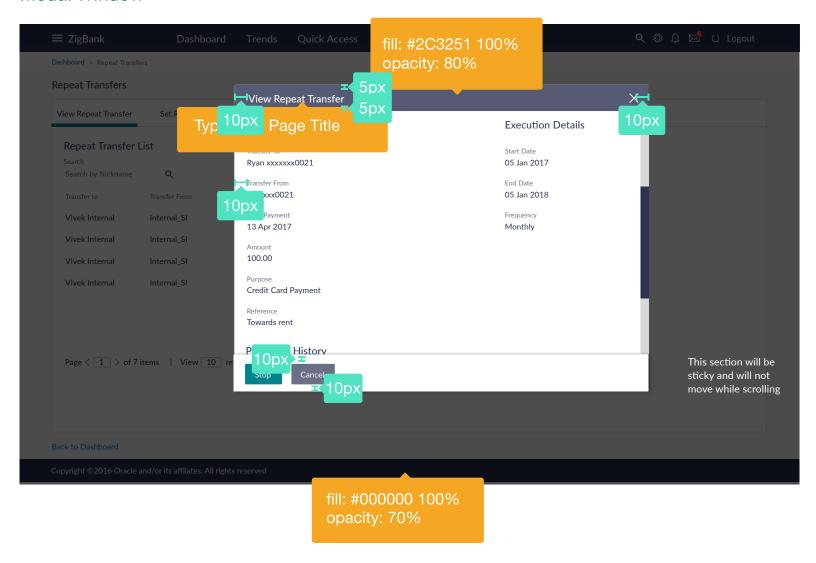
Dashboard Desktop



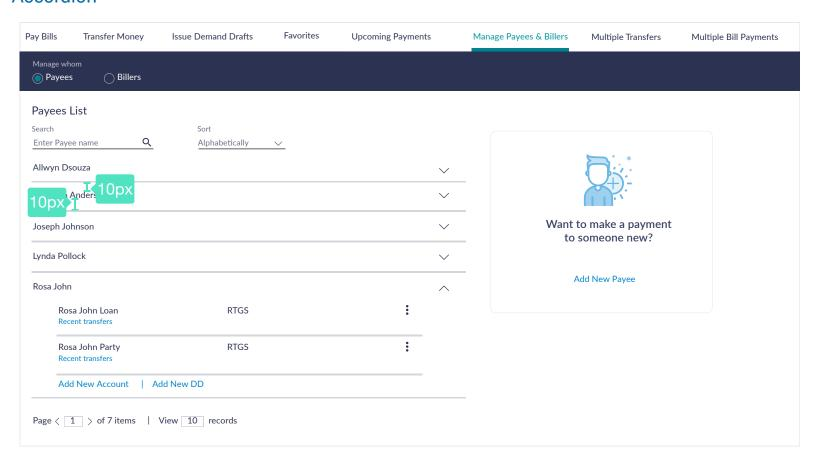
Transaction Pages



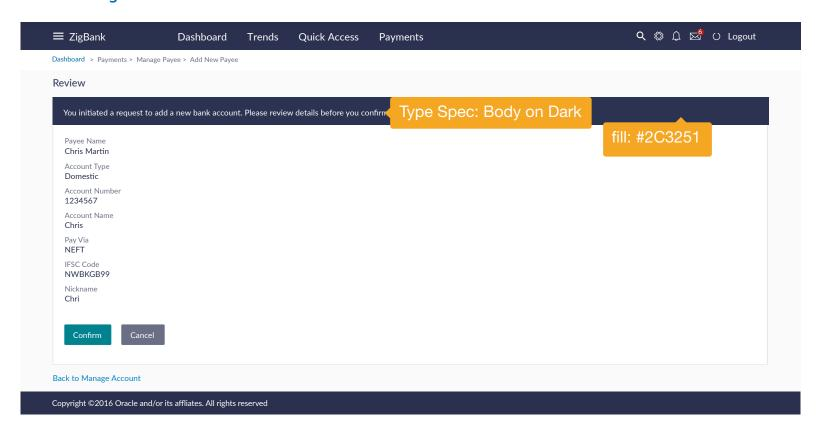
Modal Window



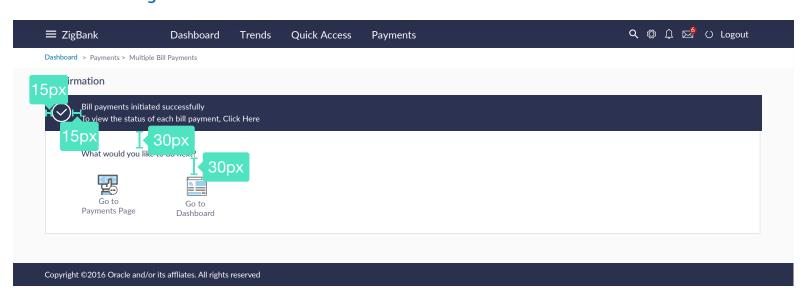
Accordion



Review Page



Confirmation Page



Mobile Screens

